

SUNY Guided Pathways Institute #3

Measuring What Matters

The Importance of Incorporating a Values-based Culture When Developing Guided Pathways









Jesse Coraggio, PhD

- President, EdPros Consulting Group
- Previously Vice President, Strategic Impact, St. Petersburg College






St. Petersburg College

- One of 28 State Colleges in Florida
- Worked on Pathways for eight years
- One of the 30 AACC Pathways Colleges in the first set of institutes
- About 45,000 annual student headcount
- Three quarters of students are part-time



GUIDED PATHWAYS

Summer Institutes





Mapping pathways is not the culture...

ACADEMIC PATHWAY

Computer Networking Associate in Science Degree

Seq #	Course	Course Title	Credit	Туре	Term Offered	Pre- Req.	Options Avail.
1	CGS 1070	Basic Computer and Information Literacy	1	Gen Ed	F, Sp, Su		Y
2	PHI 1600	Studies in Applied Ethics	з	Gen Ed	F, Sp, Su		Y
з	COP 1000	Introduction to Computer Programming	з	Core ¹²	F, Sp, Su		
4	MAT 1033	Intermediate Algebra	з	PreReq	F, Sp, Su		
5	CET 1171C	Computer Repair Essentials	з	Core 12.4	F, Sp, Su		
6	MAC 1105	College Algebra	з	Gen Ed	F, Sp, Su	Y	
7	CNT 1000	Local Area Network Concepts	з	Subplan 1.2.3	F, Sp, Su	Y	
8	CET 1172C	Computer Support Technician	з	Core 14	F, Sp, Su		
	PREPARATION F	OR COMPTIA A+ INDUSTRY CERTIFICATION COMPLETED					
9	ENC 1101	Composition I	з	Gen Ed	F, Sp, Su		Y
10	SPC 1065	Business and Professional Speaking	з	Gen Ed	F, Sp, Su		Y .
11	CTS 1327	Configuring and Administering MS Windows Client	з	Subplan 123	F, Sp, Su		
12	CTS 1328	Installing and Configuring Windows Server	з	Subplan 1.8	F, Sp, Su	Y	
13	CTS 2106	Fundamentals of the Linux/Unix Operating Environment	з	Subplan 123	F, Sp, Su	Y	
	COMPUTER SUP	PPORT CERTIFICATE COMPLETED					
14	POS 2041	American National Government	з	Gen Ed	F, Sp, Su		Y
15	CTS 2321	Linux System Administration I	з	Subplan ²	F, Sp	Y	
16	CTS 2322	Linux System Administration II	з	Subplan ²	F, Sp	Y	
	LINUX SYSTEM /	ADMINISTRATOR CERTIFICATE COMPLETED					
17	HUM 2270	Humanities (East-West Synthesis)	з	Gen Ed	F, Sp, Su		Y
18	CTS 1334	Administering Windows Servers	з	Subplan *	F, Sp	Y	
19	CTS 1303	Configuring Advanced Windows Server Services	з	Subplan *	F, Sp	Y	
	MICROSOFT CE	RTIFIED IT PROFESSIONAL: SERVER ADMINISTRATOR CERTIFICATE CO	OMPLETED	2			
20	CIS 2321	Systems Analysis and Design	з	Core	F, Sp, Su	Y	
21	CTS 1411	Fundamentals of Information Storage and Management	з	Core	F, Sp	Y	
22	CTS 2370	Configuring and Managing Virtualization	з	Core	F, Sp	Y	
23	CNT 2940	Computer Networking Internship	з	Core	F, Sp, Su		

Total program credits: 67

(Includes MAT 1033 & Computer Competency)

¹ Part of Computer Support Certificate

² Part of Linux System Administrator Certificate

*Part of Microsoft Certified IT Professional: Server Administrator Certificate

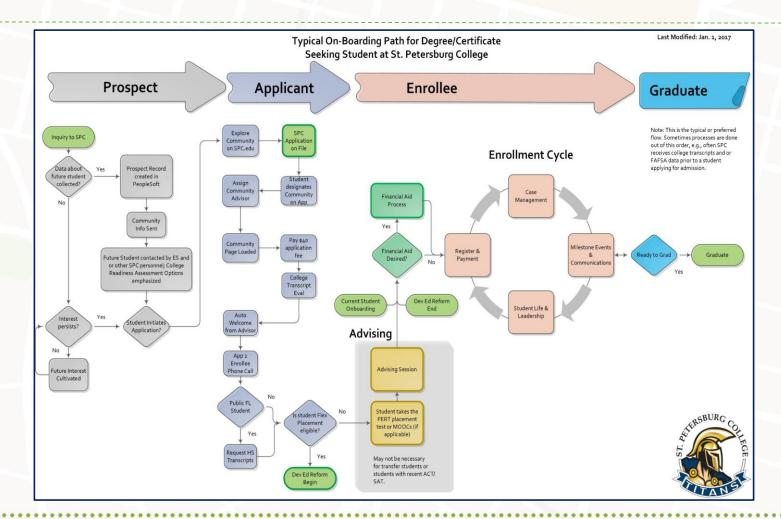
Preparation Course for CompTia A+ Industry Certification

Term Offered: F - Fall | SP - Spring | SU - Summer | Type of Course: Core - Required for the Program | Elective - Options based upon personal interest | Gen Ed - General Education | PreReg - Prerequisite | Subplan - Specific to a particular degree option





Mapping the onboarding process is not...



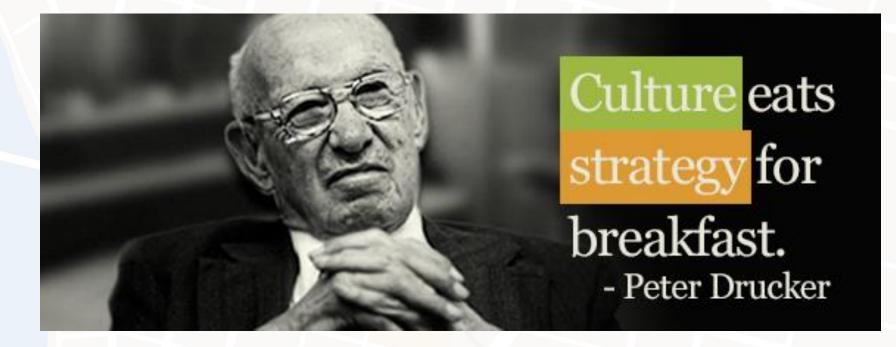


September 26, 2018



5

Why it is not easy...







Data-Informed, Values-Based Culture

Six steps to a Data-Informed, Values-Base Culture

- 1. Start with Strategic Guiding Principles
- 2. Provide A Mission Focus
- 3. Create a Unified Student Experience
- 4. Make Data Available to Everyone
- 5. Empower Front Line Staff
- 6. Develop the Next Generation





1. Start with Strategic Guiding Principles

- The definition of student success is 'students finish what they start'.
- If you don't teach, your job is to help students get to class in the best condition for learning.
- Access changes selfperception, degrees and certificates change lives.







2. Provide A Mission Focus

Culture of Inquiry We encourage a data-informed environment that allows for open, honest dialogue about who we are, what we do, and how we continue to improve student success.



Mission Statement

Promote student success and enrich our communities through education, career development and self-discovery

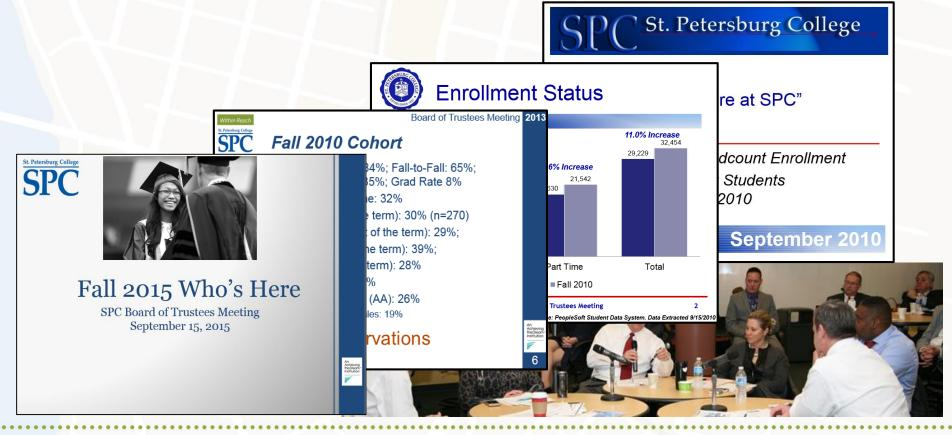
www.spcollege.com/mission





Transparency and Collaboration?

Regular Board Updates on Student Success







Transparency and Collaboration?

Rollups | Breakdowns | Details | Trending

Fund Dept Site Descr - Account

				Financials Cube Refresh
				Last Refresh 8/30/2015 8:14:27 AM
a	AL_ROLLUP,	Filter empty	row	
	Encumbrance	Budget Used	Avail	
	2015-2016	2015-2016	2015	
28	\$13,856.70	12.81%	\$	
00	\$0.00	0.00%		Fiscal Years 2015-2016 👻
37	\$3,473.74	11.33%		
03	\$0.00	2.31%		Accounting Period All -
00	\$0.00	0.00%		
55	\$2,800.18	27.68%		Rollup Supervisor CORAGGIO, JAMES 🔻
52	\$1,089.99	16.34%		
36	\$774.96	9.48%		Direct Supervisor All
20	\$710.25	6.88%		
01	\$5,007.58	14.34%		Expense Rollup Expenses 👻
00	\$0.00	0.00%		
10	\$0.00	2.29%		Fund Groups All +
)4	\$0.00	9.42%		
0)	\$0.00	0.00%		Department All +
				Site All 👻
			-	Project All 👻
				Grant All 👻

📵 Budget Supervisor Hierarchy: CORAGGIO, JAMES, GL Account Hierarchy: Expenses, GL Account Hierarchy Name: FINANCIAL_ROLLUP, Filter empty re

16 2019	rended Budget 15-2016 \$1,637,421.44 \$2,353.00 \$296,356.78 \$62,000.00 \$42,000.00	Actuals 2015-2016 \$195,861.28 \$0.00 \$30,109.87 \$1,430.03 \$0.00	\$0.00 \$3,473.74 \$0.00	2015-2016 12.81% 0.00% 11.33% 2.31%
4,632.65 2,353.00 6,356.78 2,000.00 2,000.00	\$1,637,421.44 \$2,353.00 \$296,356.78 \$62,000.00 \$42,000.00	\$195,861.28 \$0.00 \$30,109.87 \$1,430.03	\$13,856.70 \$0.00 \$3,473.74 \$0.00	12.81% 0.00% 11.33% 2.31%
2,353.00 6,356.78 2,000.00 2,000.00	\$2,353.00 \$296,356.78 \$62,000.00 \$42,000.00	\$0.00 \$30,109.87 \$1,430.03	\$0.00 \$3,473.74 \$0.00	0.00% 11.33% 2.31%
6,356.78 2,000.00 2,000.00	\$296,356.78 \$62,000.00 \$42,000.00	\$30,109.87 \$1,430.03	\$3,473.74	11.33% 2.31%
2,000.00	\$62,000.00 \$42,000.00	\$1,430.03	\$0.00	2.31%
2,000.00	\$42,000.00			
		\$0.00	\$0.00	0.00%
1.164.16				1
	\$151,164.16	\$39,046.65	\$2,800.18	27.68%
1,162.72	\$201,162.72	\$31,783.52	\$1,089.99	16.34%
1,621.55	\$211,621.55	\$19,288.36	\$774.96	9.48%
5,000.00	\$15,000.00	\$321.20	\$710.25	6.88%
1,659.17	\$391,659.17	\$51,147.01	\$5,007.58	14.34%
\$200.00	\$200.00	\$0.00	\$0.00	0.00%
\$0.00	\$1,400.00	\$32.10	\$0.00	2.29%
1,115.27	\$241,115.27	\$22,703.04	\$0.00	9.42%
\$0.00	\$21,388.79	(\$0.50)	\$0.00	0.00%
1	,162.72 ,621.55 ,000.00 ,659.17 \$200.00 \$0.00 ,115.27	,162.72 \$201,162.72 ,621.55 \$211,621.55 ,000.00 \$15,000.00 ,659.17 \$391,659.17 \$200.00 \$200.00 \$0.00 \$1,400.00 ,115.27 \$241,115.27	,162.72 \$201,162.72 \$31,783.52 ,621.55 \$211,621.55 \$19,288.36 ,000.00 \$15,000.00 \$321.20 ,659.17 \$391,659.17 \$51,147.01 \$200.00 \$200.00 \$0.00 \$4,000 \$200.00 \$32.10 \$15,27 \$241,140.27 \$22,703.04	,162.72 \$201,162.72 \$31,783.52 \$1,089.99 ,621.55 \$211,621.55 \$19,288.36 \$774.96 ,000.00 \$15,000.00 \$321.20 \$710.25 ,659.17 \$391,659.17 \$51,147.01 \$5,007.58 \$200.00 \$200.00 \$0.00 \$0.00 \$4.000 \$200.00 \$0.00 \$0.00 \$1,400.00 \$321.10 \$0.00 \$1,000 \$1,400.00 \$32.10 \$0.00







3. Create a Unified Student Experience

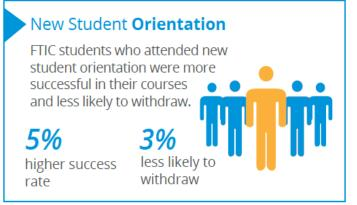






3. Create a Unified Student Experience

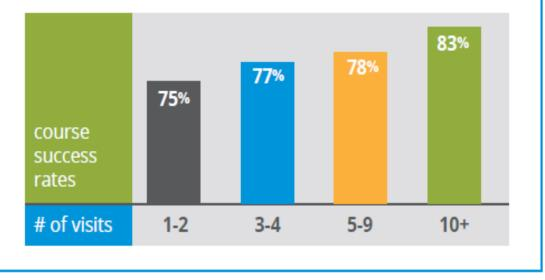




By the Numbers...

Out-of-Class Support

The more often students visited the learning centers, the more successful they were in their courses.








4. Make Data Available to Everyone

"Teach them how to fish"



700+ Users25+ Dashboard Reports

ST. PETERSBURG COLLEGE **PULSE** Using Business Intelligence to Improve Student Success

One College Support > SPC-Business Intelligence > Student Information - Detail > Pages > Student_BI_Landing

For more information contact Institutional Research and Reporting:

Edin Jakupovic, Research Analyst 727 791-2529 jakupovic.edin@spcollege.edu

Theresa Dimmer, Research Analyst 727 302-6851 dimmer.theresa@spcollege.edu

Dr. Melinda Hess, Institutional Research and Reporting Coordinator 727 614-7214 hess.melinda@spcollege.edu

For accessing and training information contact:

Maria De Laval, Administrative Services Specialist 727 712-5237 delaval.maria@spcollege.edu

Student System Dashboards

Student information accessible in these dashboards is provided for <u>official use only</u> Appropriate uses should preserve student privacy as defined by SPC Procedure, Security of Student Records, P6Hx23-4.37.

Enrollment by Term

- Headcount Enrollment by Term
- Daily Enrollment Dashboard
- Enrollment Trends by Term
- Midtown Enrollment By Term

Enrollment by Day

- Enrollment By Day
- Midtown Enrollment By Day

Success Rates

- Success Rates By Campus
- Success Rates by Acad Org

Student Outcomes

- Cohort Retention by Term
- Graduates

Course Enrollment

Course Enrollment

Program Review

Academic Program Viability Report
 CAPR

College Experience

- College Experience Outcomes
- Early Alert
- Out of Class by Term
- My Learning Plan
 Career Status
- career status

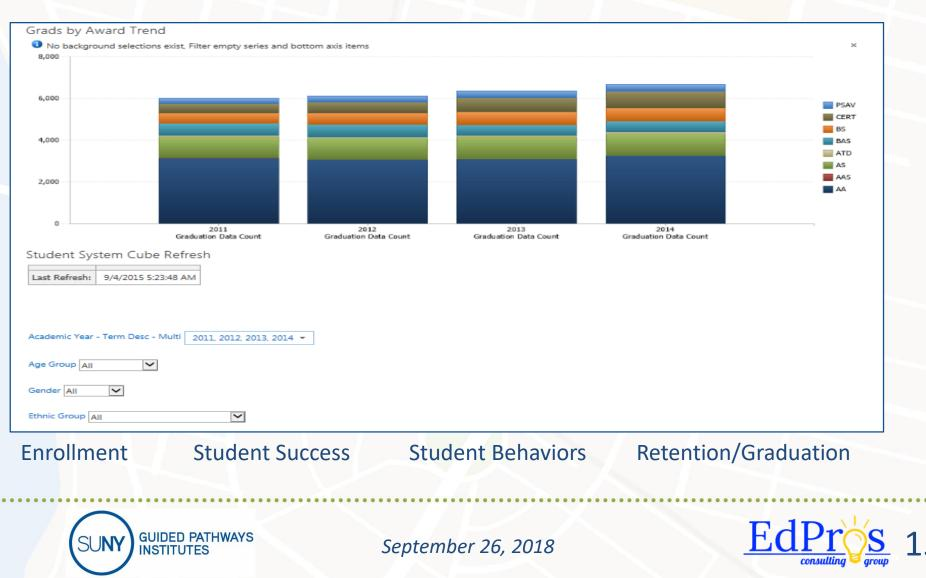
Student Records

- Program Plan
- Academic Standing



SUNY GUIDED PATHWAYS

4. Make Data Available to Everyone



Key Performance Indicators (KPIs)

- Create pathway related Key Performance Indicators (KPIs) that are tied to college strategic goals, such as:
 - Persistence from Fall-to-Spring
 - Earned 6+ college credits in 1st term
 - Earned 12+ college credits in 1st term
 - Completed College Level Math and English in the first year
- Disaggregate data by race/ethnicity, age, and gender
- Look at student enrollment patterns by 25% increments of completion by program...look for barriers and accelerators
- Make data available for everyone...have courageous conversations





Data Driven vs. Data Informed

- Data does not "drive" us...it informs us
- We are professionals, not machines
- Context matters

Traffic

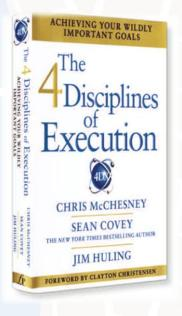
rec






5. Empower Front Line

Shared Ownership









http://www.spcollege.edu/collegeexperience/#tab=3





5. Empower Front Line Staff



Ryan Marsh, Student Support Advisor, CL New Student Orientation



Annie McGregor, Student Support Advisor, SE Integrated Career & Academic Advising



HEC Early Alert/Student Coaching System



Matthew Bodie, Associate Director of Learning Resources, CL Out of Class Support

John Crane, Student

Support Advisor,



David Wilburn, Student Support Advisor, TS My Learning Plan



http://www.spcollege.edu/collegeexperience/#tab=3

Anamarie Root, Manager, Professional Development, EP Training





6. Develop the Next Generation ²

Extensive Staff Training Plans

- 33,076 Staff Training Hours in Calendar Year 2015
- 32,917 Staff Training Hours in Spring 2016





Edpros 20

6. Develop the Next Generation **?**

Leadership SPC and Delta Academy



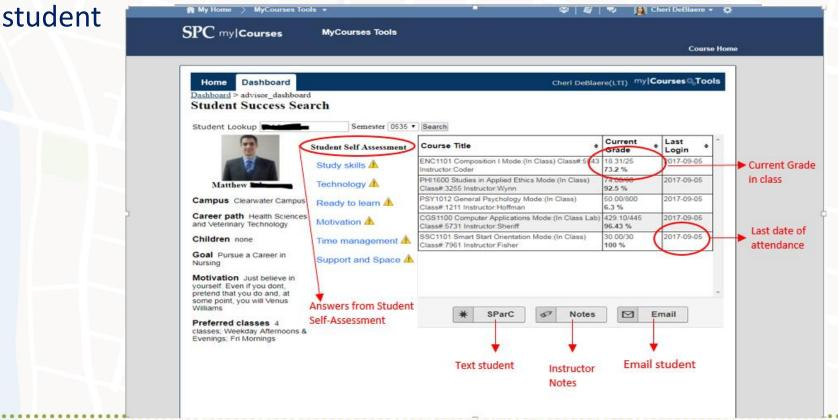






SParc

SParC - Shared Faculty/Advising tool that gives insight into the student academic performance real-time as well as flexible ways to contact







Data-Informed, Values-Based Culture

Six steps to a Data-Informed, Values-Base Culture

- 1. Start with Strategic Guiding Principles
- 2. Provide A Mission Focus
- 3. Create a Unified Student Experience
- 4. Make Data Available to Everyone
- 5. Empower Front Line Staff
- 6. Develop the Next Generation





Questions?





